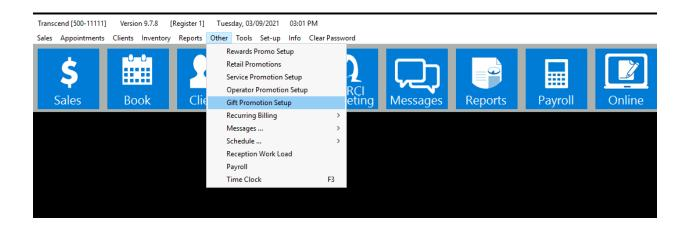
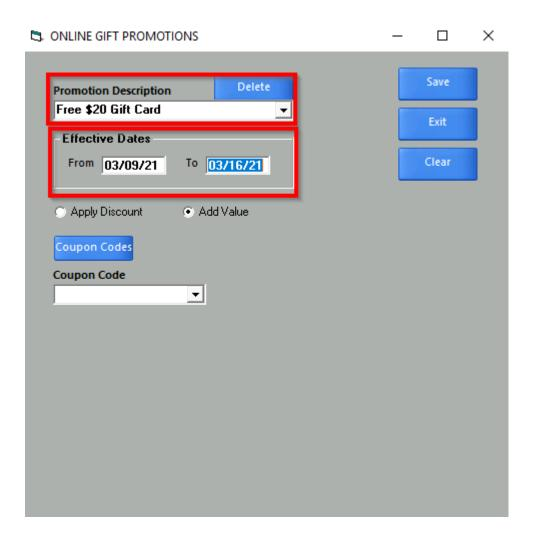
## **Online Gift Card Promotions: Additional Value**

This document will show you how to setup a promotion for your online gift card store using the **Add Value** option. With this option the client will purchase a gift card and receive an additional gift card with the additional value you specify. (**Please Note:** This is only for **Online** sales and will not apply to in house gift card sales)

1.) Go to the **Gift Card Promotion Setup** screen located under **Other>Gift Card Promotion Setup** 



2.) In this screen name your promotion where it says **Promotion Description** then enter the promotion **Effective Dates** (**Please Note**: Only one promotion can be active at a time)

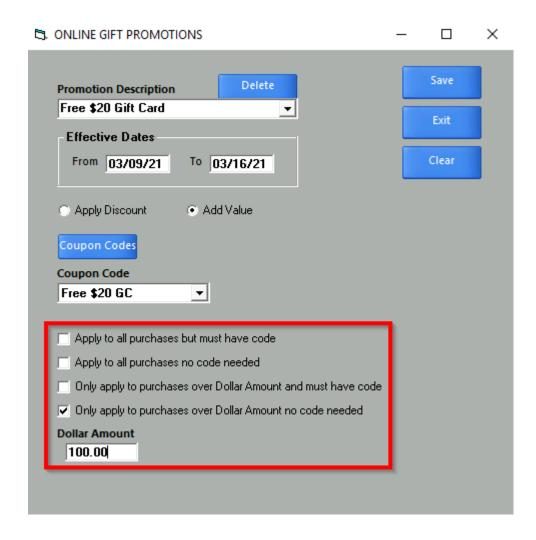


3.) Select the option **Add Value** then select the coupon code you would like the promotion to use where you see **Coupon Code**. In the example we have selected a code titled **Free \$20 GC** this code is set for a flat dollar amount of **\$20**. With this selected if the purchase meets the criteria, we select in later steps the client will receive an additional gift card for **\$20** with their purchase. You can also use a percentage coupon. With a percentage coupon the client will receive an additional gift card worth the percentage of their purchase you select (IE. A client purchases a **\$100** gift card and you have a **10%** code applied, they would receive a **\$10** gift card.) If you need to create a new coupon code for this promotion you may do so by using the **Coupon Codes** button.

5	ONLINE GIFT PROMOTIONS	_		$\times$
	Promotion Description  Free \$20 Gift Card		Save	
	Effective Dates		Exit	
	From 03/09/21 To 03/16/21		Clear	
	○ Apply Discount • Add Value			
	Coupon Codes			
	Coupon Code Free \$20 GC ▼			
	Apply to all purchases but must have code			
	Apply to all purchases no code needed			
	Only apply to purchases over Dollar Amount and must have code			
	Only apply to purchases over Dollar Amount no code needed			

- 4.) Select the promotion criteria using one of the check boxes below. You have four options:
- a.) **Apply to all purchases but must have code:** With this option the client will need the **Code** you setup for the coupon. This can be found by selecting the **Coupon Codes** button.
- b.) **Apply to all purchases no code needed**: Same as above but with this option the client will not need the code.
- c.) Only apply to purchases over Dollar Amount and must have code: With this option the client will need the code and must make a purchase equal to or greater than the amount you specify in the Dollar Amount field.
- d.) Only apply to purchases over Dollar Amount no code needed: Same as above but with this option the client will not need the code.

**Please Note:** The **Dollar Amount** field will only appear if you have one of the last two options checked.



5.) Once your promotion is setup click **Save** it will automatically activate during the **Effective Dates** you specified in **Step 2** 

